

# IPJ-A0311-EU1 Threshold-FS Antenna Datasheet






#### Overview

Initially designed for boundary/threshold crossing applications, the Impinj Threshold antenna has a very wide beam width to maximize zone coverage. Threshold antennas provide a consistent and continuous read zone when linearly distributed head-to-tail. At 46 x 9 x 2 cm, the Threshold antenna's planar form factor fits readily onto fencing or other borders.


#### **Features**

- Strong far-field performance
- Wide beam width to maximize zone coverage
- Low profile form factor of 457 x 89 x 19 mm
- Optimized performance for operation from 865– 868 MHz

#### **Read Zone Characteristics**



By lining Threshold antennas up along the short edge, one continuous read zone may be established along a boundary line.



The Threshold antenna's wide beam width provides extensive coverage across a boundary edge.

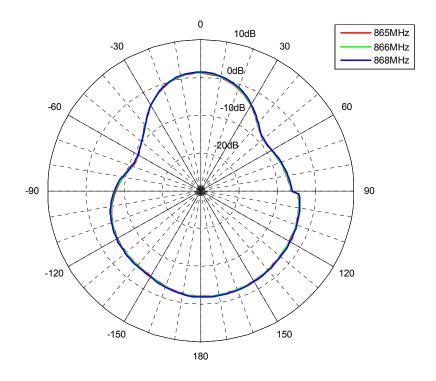


## **Electrical Specifications**

Parameter	Typical	Units	Conditions/Notes
Frequency Range	865 to 868	MHz	
Far-field Gain	5.0	dBi	
HPBW (x-z plane)	50° <u>+</u> 3°	Deg	3 dB beam width
HPBW (y-z plane)	100° <u>+</u> 3°	Deg	3 dB beam width
Pattern Variation (x-y plane)	14	dBi	Between max and min
Polarization	Linear		Parallel to short axis
VSWR <sup>1</sup>	1.5:1		
Input Impedance	50	Ω	
Input Power	30	dBm	33dBm absolute max
ESD	2	KV	Human Body Model

## Radiation Pattern at 866 MHz (x-y plane)

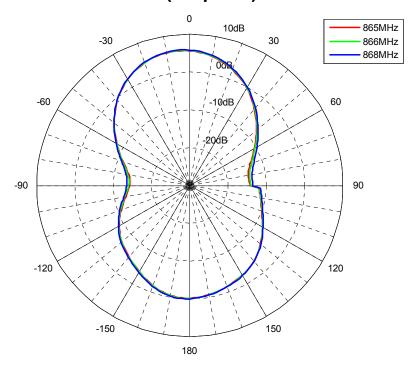
Please note that all radiation patterns are normalized. See the mechanical dimension drawings to correlate the radiation patterns to the appropriate axes and planes of the antenna.



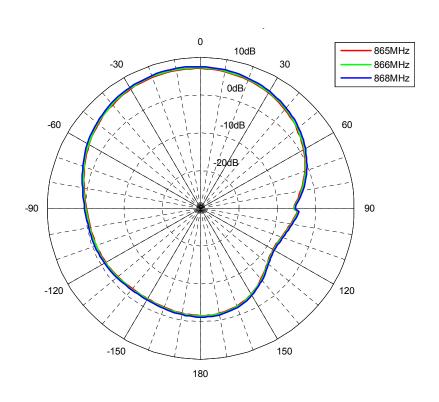
<sup>&</sup>lt;sup>1</sup> Some item-level applications—where the tag is close to the reader antenna—can cause a 2:1 VSWR from the antenna to the reader. Users should ensure that their reader can tolerate a VSWR as high as 2:1.



# Radiation Pattern at 866 MHz (x-z plane)



# Radiation Pattern at 866 MHz (y-z plane)





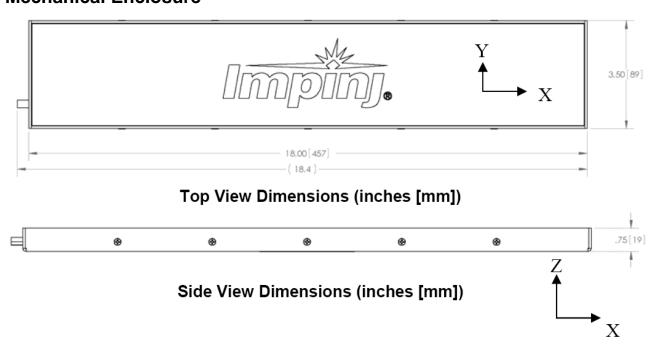
# **Environmental Specifications**

Parameter	Typical	Units	Conditions/Notes
IP Rating	IP54		Indoor and outdoor use
Temperature	-25–55	°C	Indoor and outdoor
Humidity	5–95	%	Relative, non-condensing Performance will be severely degraded if antenna is subjected to any standing water
RoHS	N/A		Designed to meet RoHS, not certified RoHS

# **Mechanical Specifications**

Parameter	Typical	Units	Conditions/Notes
Weight	710	grams	
Connector	SMA Female		
Cable length	n/a	n/a	n/a
Radome	ABS		
Enclosure	Bent sheet aluminum		Clear finish
Dimensions	457 x 89 x 19	mm	See drawing for detailed dimensions

#### **Mechanical Enclosure**





#### Part number

IPJ-A0311-EU1

#### **Notices:**

Copyright © 2009, Impinj, Inc. All rights reserved.

This antenna may only be used with an Impinj reader or "Powered by Impinj" reader. Using this antenna with any other device voids the antenna warranty and may cause damage to the antenna or device.

Impinj assumes no responsibility for determining if the antenna and operation of the antenna with a reader product complies with laws, guidelines, and regulations of the region in which the antenna is located and operated.

This document is conditionally issued, and neither receipt nor possession hereof confers or transfers any right in, or license to, use the subject matter of any drawings, design, or technical information contained herein, nor any right to reproduce or disclose any part of the contents hereof, without the prior written consent of Impinj and the authorized recipient hereof.

Impinj reserves the right to change its products and services at any time without notice.

Impinj assumes no responsibility for customer product design or for infringement of patents and/or the rights of third

parties, which may result from assistance provided by Impinj. No representation of warranty is given and no liability is assumed by Impinj with respect to accuracy or use of such information.

These products are not designed for use in life support appliances, devices, or systems where malfunction can reasonably be expected to result in personal injury.

